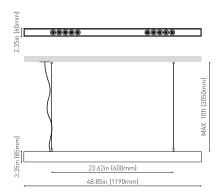




DIMENSIONS



Name	BLACK FOSTER SUSP 1200 UL SPOT 2700K WTMG					
Reference	U3211110WTMG					
Color	Textured white-Metallized gold					
Category	SUSPENSION					
	LIGHT SOURCE					
Туре	LED					
Gross luminous flux	1900 Lm					
Color temperature	2700 K					
Chromatic stability	MacAdam Step 3					
<u>`</u>	CRI>90					
Color Rendering Index Power	21 W					
	700 mA					
Current LED lifespan	L80B10 >60.000h					
	LIGHTING FIXTURE PHOTOMETRIC DATA					
Lighting efficiency	90%					
Delivered luminous flux	1710 Lm					
Light beam angle	19°					
	LIGHTING FIXTURE ELECTRICAL DATA					
Driver	Included: ERP-PSB series or similar					
Power values of the system	24,00 W					
Frequency	50/60 Hz					
Dimming	0-10V / TRIAC/ELV dimming only at 120V					
	OTHER DATA					
Environmental location						
	DAMP					
Cord Length	DAMP MAX. 3.05 m					
Cord Length Fast adjustment tensioner						
	MAX. 3.05 m					

PRODUCT







Materials

Packaged weight

Packaging dimensions

Black Foster Suspension is the product that transfers the claimed effect "The Invisible Black" to a linear suspended system. It is composed by a series of modules which combine light emisions with dark segments. Nevertheless, wether if it is On or Off, Black Foster always preserves the aesthetic of a perfect dark line.

9.85 lb | 4470 gr

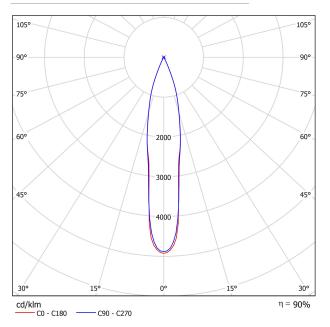
Ø6.10x50.00 in | Ø155x1270 mm

Aluminium - Acrylonitrile Butadiene Styrene - Polycarbonate

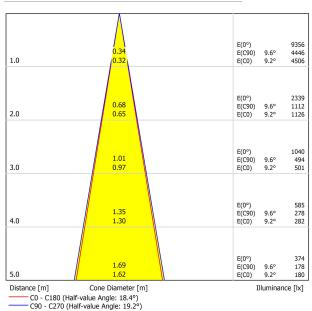




POLAR DIAGRAM



CONICAL DIAGRAM



UGR

Glare Evaluation According to UGR											
ρ Ceiling		70	70	50	50	30	70	70	50	50	30
ρ Walls		50	30	50	30	30	50	30	50	30	30
ρ Floor		20	20	20	20	20	20	20	20	20	20
Room Size X Y		Viewing direction at right angles to lamp axis				Viewing direction parallel to lamp axis					
2H	2H 3H 4H 6H 8H 12H	-1.4 2.1 4.0 6.3 7.4 8.8	-0.7 2.7 4.6 6.8 7.9 9.3	-1.2 2.4 4.3 6.6 7.8 9.2	-0.6 2.9 4.9 7.1 8.2 9.6	-0.4 3.2 5.1 7.4 8.5 9.9	-0.6 3.3 5.2 7.5 8.7 10.1	0.1 3.9 5.8 8.0 9.2 10.6	-0.3 3.6 5.5 7.8 9.0 10.5	0.3 4.2 6.0 8.3 9.5 10.9	0.5 4.4 6.3 8.5 9.8 11.2
4H	2H 3H 4H 6H 8H 12H	-0.0 3.7 5.8 8.1 9.3 10.7	0.5 4.2 6.2 8.4 9.6 11.0	0.3 4.0 6.1 8.5 9.7	0.8 4.5 6.5 8.8 10.0	1.0 4.8 6.9 9.1 10.4 11.8	0.5 4.5 6.6 9.0 10.3 11.9	1.1 5.0 7.0 9.3 10.6 12.2	0.8 4.9 6.9 9.4 10.8 12.3	1.3 5.3 7.3 9.7 11.0 12.6	1.6 5.6 7.7 10.1 11.4 13.0
8H	4H 6H 8H 12H	6.7 9.2 10.6 12.2	7.0 9.4 10.8 12.4	7.1 9.6 11.1 12.7	7.4 9.8 11.2 12.9	7.8 10.3 11.7 13.4	7.3 10.0 11.5 13.2	7.7 10.2 11.7 13.4	7.8 10.4 12.0 13.7	8.0 10.6 12.1 13.9	8.4 11.1 12.6 14.4
12H	4H 6H 8H	7.0 9.6 11.1	7.3 9.7 11.3	7.4 10.0 11.6	7.7 10.2 11.7	8.1 10.7 12.2	7.5 10.2 11.9	7.8 10.4 12.0	8.0 10.7 12.4	8.2 10.9 12.5	8.6 11.3 13.0
Variation of t	he observe	r position	for the lun	ninaire dist	ances S						
S = 1. S = 1. S = 2.	5H	+0.2 / -0.1 +0.3 / -0.3 +0.5 / -0.5				+0.2 / -0.1 +0.3 / -0.3 +0.5 / -0.5					
Standard Correc Summa	tion										
Corrected Gla	re Indices	referring t	o 1900lm	Total Lumi	nous Flux						

