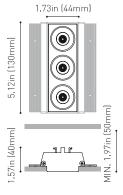
BLACK FOSTER



DIMENSIONS	





Name	
Reference	
Color	
Category	

Туре
Gross luminous flux
Color temperature
Chromatic stability
Color Rendering Index
Power
Current
LED lifespan

	_
Lighting efficience	y
Delivered luminous flu	x
Light beam angl	e
	-

Driver
Power values of the system
Frequency
Dimming

IC Rated
Environmental location
Recess measurements
Weight
Packaged weight
Packaging dimensions
Materials

BLACK F	OSTER TR	I 3 UL SF	POT 2700	K NMG	
U3183110)NMG				
Matt blac	k-Metalliz	ed gold			
	RECESSE	0			

LIGHT SOURCE

LED
Depending on Mounting Accessories Lm
2700 K
MacAdam Step 3
CRI>90
Depending on Mounting Accessories W
Depending on Mounting Accessories mA
L90B10>102.000h

LIGHTING FIXTURE | PHOTOMETRIC DATA

90%	
0 Lm	
19°	

LIGHTING FIXTURE | ELECTRICAL DATA

Requires remote driver	
W	
Depending on Mounting Accessories	
Depending on Mounting Accessories	

OTHER DATA

Yes	
DAMP	
1.97 x 5.3	35 50 x 136
0.48 lb	219 gr
0.70 lb	314 gr
8.35x6.1	0x2.87 in 212x155x73 mm
Aluminiu	ım - Acrylonitrile Butadiene Styrene - Polycarbonate



AWARDS

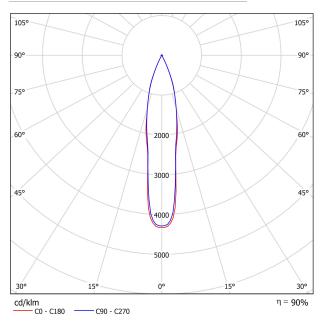


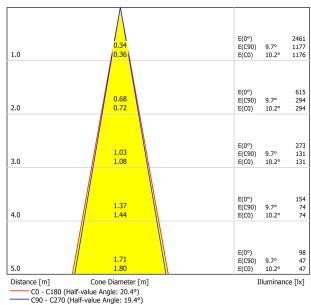
Black Foster is our lineal recessed luminaire with "The invisible black" effect, also available in a trimless version. Hiding the source of light, Black Foster stands out for its visual comfort and its elegance.





POLAR DIAGRAM





UGR

Ceiling		70	70	50	50	30	70	70	50	50	30
poolinity			30	50	30	30	50	30	50	30	30
5 Floor		20	20	20	20	20	20	20	20	20	20
Room Size		Viewing direction at right angles					Viewing direction parallel				
X Y		to lamp axis					to lamp axis				
2Н	2H	5.1	5.8	5.4	6.0	6.2	5.2	5.9	5.4	6.1	6.3
	3H	8.7	9.3	8.9	9.5	9.8	8.7	9.4	9.0	9.6	9.8
	4H	10.5	11.1	10.8	11.4	11.6	10.6	11.2	10.9	11.5	11.7
	6H	12.6	13.2	13.0	13.5	13.8	12.7	13.2	13.0	13.5	13.8
	8H	13.9	14.4	14.2	14.7	15.0	14.0	14.5	14.3	14.8	15.1
	12H	15.2	15.7	15.6	16.0	16.3	15.3	15.8	15.7	16.1	16.4
4H	2H	6.1	6.7	6.4	7.0	7.2	6.2	6.8	6.5	7.0	7.3
	3H	10.0	10.5	10.3	10.8	11.1	10.0	10.5	10.4	10.8	11.1
	4H	12.0	12.4	12.4	12.8	13.1	12.1	12.6	12.5	12.9	13.2
	6H	14.3	14.7	14.7	15.0	15.4	14.3	14.7	14.7	15.0	15.4
	8H	15.6	15.9	16.0	16.3	16.7	15.7	16.0	16.1	16.4	16.8
	12H	17.1	17.4	17.5	17.8	18.2	17.2	17.5	17.6	17.9	18.3
8H	4H	12.8	13.2	13.3	13.6	14.0	12.9	13.3	13.4	13.7	14.1
	6H	15.4	15.6	15.8	16.1	16.5	15.4	15.6	15.8	16.1	16.5
	8H	16.9	17.1	17.3	17.5	18.0	17.0	17.2	17.4	17.6	18.1
	12H	18.5	18.7	19.0	19.2	19.7	18.6	18.8	19.1	19.3	19.8
12H	4H	13.1	13.4	13.5	13.8	14.2	13.2	13.5	13.6	13.9	14.3
	6H	15.7	16.0	16.2	16.4	16.9	15.8	16.0	16.2	16.4	16.9
	8H	17.3	17.5	17.8	18.0	18.5	17.4	17.6	17.9	18.0	18.5
ariation of t	he observe	r position	for the lun	ninaire dist	ances S						
S = 1.0H		+0.2 / -0.2				+0.2 / -0.2					
S = 1.5H		+0.3 / -0.3				+0.3 / -0.3					
S = 2.0H		+0.5 / -0.6				+0.5 / -0.6					
Standard table Correction Summand											

GUÍA DE INSTALACIÓN



CONICAL DIAGRAM

https://youtu.be/SVWNEfbIfVY

