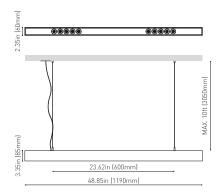


BLACK FOSTER SUSP 1200 UL FLOOD 2700K NTMG



DIMENSIONS



Reference	U3211010NTMG					
Color	Textured black-Metallized gold					
Category	SUSPENSION					
	LIGHT SOURCE					
Туре	LED					
Gross luminous flux	1900 Lm					
Color temperature	2700 K					
Chromatic stability	MacAdam Step 3					
Color Rendering Index	CRI>90					
Power	21 W					
Current	700 mA					
Efficacy	90 Lm/W					
LED lifespan	L80B10 >60.000h					
	LIGHTING FIXTURE PHOTOMETRIC DATA					
Lighting efficiency	92%					
Delivered luminous flux	1748 Lm					
Light beam angle	38°					

PRODUCT

Name

	LIGHTING FIXTURE ELECTRICAL DATA				
Driver	Included: ERP-PSB series or similar				
Power values of the system	24,00 W				
Frequency	50/60 Hz				
Dimming	0-10V / TRIAC/ELV dimming only at 120V				

	OTHER DATA					
Environmental location	DAMP					
Junction box cover	Included. For octogonal Junction box					
Junction box cover color	Textured black. Other finishing, please consult					
Junction box cover measurements	Ø5.51 in Ø140 mm					
Cord Length	MAX. 10 ft MAX. 3.05 m					
Fast adjustment tensioner	Yes					
Weight	7.18 lb 3255 gr					
Packaged weight	9.85 lb 4470 gr					
Packaging dimensions	Ø6.10x50.00 in Ø155x1270 mm					
Materials	Aluminium - Acrylonitrile Butadiene Styrene - Polycarbonate					

AWARDS





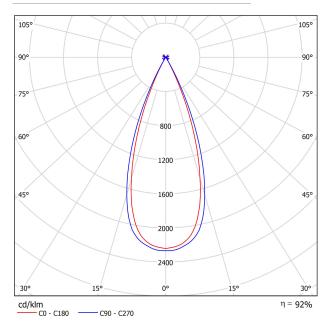


Black Foster Suspension is the product that transfers the claimed effect "The Invisible Black" to a linear suspended system. It is composed by a series of modules which combine light emisions with dark segments. Nevertheless, wether if it is On or Off, Black Foster always preserves the aesthetic of a perfect dark line.

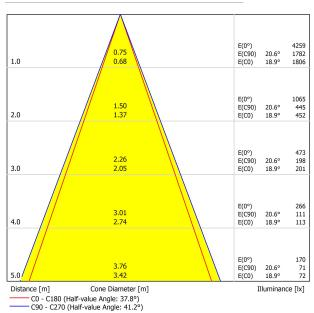




POLAR DIAGRAM



CONICAL DIAGRAM



UGR

Caillian		70	70	50	50	30	70	70	50	50	30
Ceiling		50	30	50	30	30	50	30	50	30	30
Walls		20	20	20	20	20	20	20	20	20	20
Floor							20				20
Room Size X Y		Viewing direction at right angles to lamp axis				Viewing direction parallel to lamp axis					
2H	2H	-24.7	-24.0	-24.4	-23.8	-23.6	-21.7	-21.1	-21.5	-20.9	-20.
	3H	-13.0	-12.4	-12.7	-12.2	-11.9	-15.9	-15.4	-15.7	-15.1	-14
	4H	-12.5	-11.9	-12.2	-11.7	-11.4	-14.2	-13.7	-13.9	-13.5	-13
	6H	-9.4	-8.9	-9.1	-8.6	-8.3	-11.0	-10.5	-10.6	-10.2	-9.
	8H	-9.3	-8.9	-9.0	-8.6	-8.3	-9.0	-8.5	-8.7	-8.2	-8.
	12H	-8.0	-7.5	-7.6	-7.2	-6.9	-7.3	-6.9	-7.0	-6.6	-6.
4H	2H	-17.4	-16.8	-17.1	-16.6	-16.3	-16.9	-16.3	-16.6	-16.1	-15
	3H	-12.3	-11.8	-12.0	-11.5	-11.2	-13.5	-13.1	-13.2	-12.8	-12
1	4H	-9.6	-9.2	-9.2	-8.8	-8.5	-12.5	-12.1	-12.1	-11.8	-11
	6H	-7.1	-6.8	-6.7	-6.4	-6.0	-8.0	-7.7	-7.6	-7.3	-6.
	8H	-7.0	-6.7	-6.6	-6.3	-5.9	-6.7	-6.4	-6.3	-6.1	-5.
	12H	-5.8	-5.6	-5.4	-5.2	-4.8	-5.4	-5.1	-4.9	-4.7	-4.
6	4H	-9.5	-9.2	-9.0	-8.8	-8.4	-11.7	-11.4	-11.3	-11.0	-10
	6H	-5.8	-5.5	-5.3	-5.1	-4.7	-7.0	-6.8	-6.5	-6.3	-5.
	8H	-5.4	-5.3	-5.0	-4.8	-4.4	-5.9	-5.7	-5.4	-5.3	-4.
	12H	-4.4	-4.3	-4.0	-3.8	-3.3	-4.7	-4.5	-4.2	-4.1	-3.
12H	4H	-9.1	-8.9	-8.7	-8.5	-8.1	-10.7	-10.5	-10.3	-10.1	-9.
	6H	-5.6	-5.4	-5.1	-5.0	-4.5	-6.6	-6.5	-6.2	-6.0	-5.
	8H	-5.3	-5.1	-4.8	-4.7	-4.2	-5.6	-5.5	-5.1	-5.0	-4.
ariation of t	he observe	r position	for the lun	ninaire dist	ances S						
S = 1.					+3.7 / -1.4						
S = 1.5H		+4.3 / -1.5				+6.0 / -1.8					
S = 2.0H		+6.3 / -4.1				+8.0 / -2.2					
Standard table BK07											
Correc	tion			-24.4							

