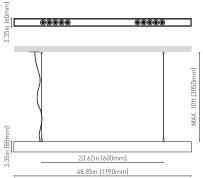


BLACK FOSTER SUSP 1200 UL FLOOD 4000K NT



## DIMENSIONS



_		
0mm)		
MAX. 10ft (3050mm)		

AWARDS





Name	
Reference	
Color	
Category	

	LIGHT SOURCE
Туре	LED
Gross luminous flux	2500 Lm
Color temperature	4000 K
Chromatic stability	MacAdam Step 3
Color Rendering Index	CRI>90
Power	21 W
Current	700 mA
Efficacy	119 Lm/W
LED lifespan	L80B10 >60.000h

PRODUCT

U3211012NT
Textured black
SUSPENSION

	LIGHTING FIXTURE   PHOTOMETRIC DATA				
Lighting efficiency	92%				
Delivered luminous flux	2300 Lm				
Light beam angle	38°				

	LIGHTING FIXTURE   ELECTRICAL DATA				
Driver	Included: ERP-PSB series or similar				
Power values of the system	24,00 W				
Frequency	50/60 Hz				
Dimming	0-10V / TRIAC/ELV dimming only at 120V				

	OTHER DATA				
Environmental location	DAMP				
Junction box cover	Included. For octogonal Junction box				
Junction box cover color	Textured black. Other finishing, please consult				
Junction box cover measurements	Ø5.51 ın   Ø140 mm				
Cord Length	MAX. 10 ft   MAX. 3.05 m				
Fast adjustment tensioner	Yes				
Weight	7.18 lb   3255 gr				
Packaged weight	9.85 lb   4470 gr				
Packaging dimensions	Ø6.10x50.00 in   Ø155x1270 mm				
Materials	Aluminium - Acrylonitrile Butadiene Styrene - Polycarbonate				

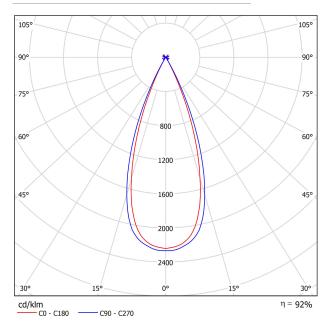


Black Foster Suspension is the product that transfers the claimed effect "The Invisible Black" to a linear suspended system. It is composed by a series of modules which combine light emisions with dark segments. Nevertheless, wether if it is On or Off, Black Foster always preserves the aesthetic of a perfect dark line.

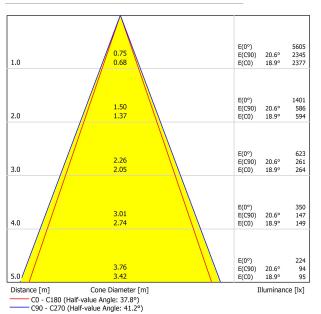




## POLAR DIAGRAM



## CONICAL DIAGRAM



UGR

		70	70	-		20	70	70	F0.		20
ρ Ceiling		70 50	70 30	50 50	50 30	30 30	70 50	70 30	50 50	50 30	30 30
ρ Walls		20	20		20	20	20	20	20	20	20
ρ Floor				20			20				20
Room Size Viewir X Y			ving direction at right angles to lamp axis			Viewing direction parallel to lamp axis					
2H	2H 3H 4H 6H 8H	-23.7 -12.0 -11.5 -8.4 -8.4	-23.1 -11.4 -11.0 -7.9 -7.9	-23.5 -11.7 -11.2 -8.1 -8.1	-22.9 -11.2 -10.7 -7.7 -7.6	-22.7 -11.0 -10.5 -7.4 -7.3	-20.8 -15.0 -13.3 -10.0 -8.1	-20.1 -14.4 -12.7 -9.5 -7.6	-20.5 -14.7 -13.0 -9.7 -7.7	-19.9 -14.2 -12.5 -9.2 -7.3	-19.7 -13.9 -12.2 -9.0 -7.0
	12H	-7.0	-6.6	-6.7	-6.3	-6.0	-6.4	-5.9	-6.0	-7.3 -5.6	-5.3
4H 8H	2H 3H 4H 6H 8H 12H 4H 6H	-16.4 -11.3 -8.6 -6.2 -6.0 -4.9 -8.5 -4.8	-15.9 -10.9 -8.2 -5.8 -5.8 -4.7 -8.2 -4.6	-16.1 -11.0 -8.2 -5.8 -5.6 -4.5 -8.1 -4.4	-15.6 -10.6 -7.9 -5.5 -5.4 -4.3 -7.8 -4.2	-15.4 -10.3 -7.5 -5.1 -5.0 -3.8 -7.4 -3.7	-15.9 -12.6 -11.6 -7.0 -5.8 -4.4 -10.7 -6.0	-15.4 -12.1 -11.2 -6.7 -5.5 -4.2 -10.5 -5.8	-15.6 -12.2 -11.2 -6.6 -5.4 -4.0 -10.3 -5.6	-15.1 -11.8 -10.8 -6.3 -5.1 -3.8 -10.1 -5.4	-14.9 -11.5 -10.5 -6.0 -4.7 -3.4 -9.7 -4.9
12H	8H 12H 4H 6H 8H	-4.5 -3.5 -8.2 -4.6 -4.3	-4.3 -3.3 -7.9 -4.5 -4.2	-4.0 -3.0 -7.8 -4.2 -3.8	-3.9 -2.9 -7.5 -4.0 -3.7	-3.4 -2.4 -7.1 -3.6 -3.2	-4.9 -3.7 -9.8 -5.7 -4.7	-4.8 -3.6 -9.5 -5.5 -4.5	-4.5 -3.2 -9.4 -5.2 -4.2	-4.3 -3.1 -9.2 -5.1 -4.1	-3.8 -2.6 -8.7 -4.6 -3.6
Variation of t	he observe	r position									
S = 1.	S = 1.0H			+3.7 / -1.4 +6.0 / -1.8 +8.0 / -2.2							
Standard Correct Summa	tion	BK07 -24.4									

