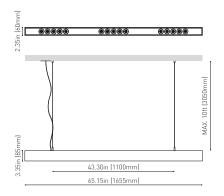


BLACK FOSTER SUSP 1600 UL FLOOD DIM ON BOARD 4000K NT



DIMENSIONS



۸	١	Α	,	Α	D	n	c





Nam
Reference
Colo
Categor

Category	SUSPENSION
	LIGHT SOURCE
Туре	LED
Gross luminous flux	3750 Lm
Color temperature	4000 K
Chromatic stability	MacAdam Step 3
Color Rendering Index	CRI>90
Power	31.5 W
Current	700 mA
Efficacy	119 Lm/W
LED lifespan	L80B10 >60.000h

PRODUCT

U3212052NT Textured black

	LIGHTING FIXTURE PHOTOMETRIC DATA				
Lighting efficiency	92%				
Delivered luminous flux	3450 Lm				
Light beam angle	38°				

	LIGHTING FIXTURE ELECTRICAL DATA				
Driver	Included: ERP-PSB series or similar				
Power values of the system	37,00 W				
Frequency	50/60 Hz				
Dimming	DIM on Board				

	OTHER DATA				
Environmental location	DAMP				
Junction box cover	Included. For octogonal Junction box				
Junction box cover color	Textured black. Other finishing, please consult				
Junction box cover measurements	Ø5.51 in Ø140 mm				
Cord Length	MAX. 10 ft MAX. 3.05 m				
Fast adjustment tensioner	Yes				
Weight	9.42 lb 4275 gr				
Packaged weight	13.01 lb 5900 gr				
Packaging dimensions	Ø6.10x68.31 in Ø155x1735 mm				
Materials	Aluminium - Acrylonitrile Butadiene Styrene - Polycarbonate				

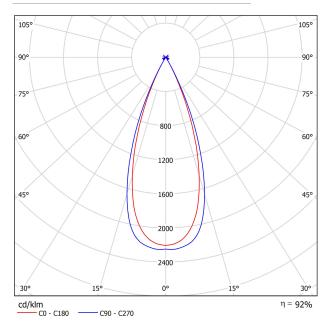


Black Foster Suspension is the product that transfers the claimed effect "The Invisible Black" to a linear suspended system. It is composed by a series of modules which combine light emisions with dark segments. Nevertheless, wether if it is On or Off, Black Foster always preserves the aesthetic of a perfect dark line.

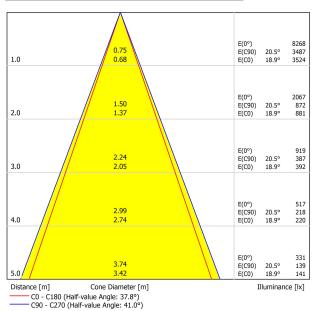




POLAR DIAGRAM



CONICAL DIAGRAM



UGR

Ceiling		70	70	50	50	30	70	70	50	50	30
Walls		50	30	50	30	30	50	30	50	30	30
Floor		20	20	20	20	20	20	20	20	20	20
Room :	Size Y	Viewing direction at right angles to lamp axis					Viewing direction parallel to lamp axis				
2H	2H 3H 4H 6H 8H	-15.0 -10.9 -10.8 -9.5 -8.3	-14.4 -10.3 -10.3 -9.0 -7.9	-14.7 -10.6 -10.5 -9.2 -8.0	-14.2 -10.0 -10.0 -8.7 -7.6	-14.0 -9.8 -9.8 -8.5 -7.3	-15.3 -13.4 -8.9 -5.8 -5.3	-14.7 -12.8 -8.3 -5.3 -4.8	-15.0 -13.1 -8.6 -5.5 -4.9	-14.5 -12.6 -8.1 -5.0 -4.5	-14.: -12.: -7.8 -4.8
4H	12H 2H 3H 4H 6H 8H 12H	-7.8 -12.8 -9.7 -9.3 -7.9 -6.2 -5.7	-7.3 -12.3 -9.3 -8.9 -7.6 -5.9	-7.4 -12.5 -9.4 -9.0 -7.5 -5.8 -5.3	-7.0 -12.0 -9.0 -8.6 -7.2 -5.6 -5.1	-6.7 -11.8 -8.7 -8.3 -6.8 -5.2 -4.7	-5.0 -13.0 -11.1 -7.0 -3.5 -2.9 -2.5	-4.6 -12.4 -10.7 -6.6 -3.1 -2.6 -2.3	-4.7 -12.7 -10.8 -6.6 -3.1 -2.5 -2.1	-4.3 -12.2 -10.4 -6.3 -2.8 -2.2 -1.9	-4.0 -11. -10. -5.9 -2.4 -1.8
8H	4H 6H 8H 12H	-7.1 -5.5 -3.8 -3.4	-6.9 -5.3 -3.6 -3.3	-6.7 -5.1 -3.3 -3.0	-6.5 -4.9 -3.2 -2.8	-6.1 -4.4 -2.7 -2.3	-5.9 -2.1 -1.5 -0.8	-5.6 -1.9 -1.4 -0.7	-5.5 -1.7 -1.1 -0.4	-5.2 -1.5 -0.9 -0.2	-4.8 -1.0 -0.4 0.2
12H	4H 6H 8H	-6.6 -4.8 -3.2	-6.4 -4.6 -3.1	-6.2 -4.3 -2.7	-6.0 -4.2 -2.6	-5.5 -3.7 -2.1	-5.8 -2.0 -1.3	-5.6 -1.8 -1.2	-5.4 -1.5 -0.8	-5.2 -1.3 -0.7	-4.: -0.: -0.:
/ariation of t	he observe	r position	for the lun	ninaire dist	ances S						
S = 1.0H			+2.3 / -0.6 +4.2 / -1.0 +5.9 / -2.3								
Standard table Correction Summand											

