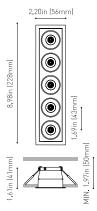




DIMENSIONS



| Name | BLACK FOSTER REC 5 UL FLOOD 3000K NMG | | | | | |
|----------------------------|---|--|--|--|--|--|
| Reference | | | | | | |
| Color | Matt black-Metallized gold | | | | | |
| Category | CEILING RECESSED | | | | | |
| | | | | | | |
| | LIGHT SOURCE | | | | | |
| Туре | LED | | | | | |
| Gross luminous flux | Depending on Mounting Accessories Lm | | | | | |
| Color temperature | 3000 K | | | | | |
| Chromatic stability | | | | | | |
| Color Rendering Index | CRI>90 | | | | | |
| Power | Depending on Mounting Accessories W | | | | | |
| Current | Depending on Mounting Accessories mA | | | | | |
| LED lifespan | L90B10>102.000h | | | | | |
| | | | | | | |
| | | | | | | |
| | LIGHTING FIXTURE PHOTOMETRIC DATA | | | | | |
| Lighting efficiency | 92% | | | | | |
| Delivered luminous flux | 0 Lm | | | | | |
| Light beam angle | 38° | | | | | |
| | | | | | | |
| | LIGHTING FIXTURE ELECTRICAL DATA | | | | | |
| Driver | Requires remote driver | | | | | |
| Power values of the system | W | | | | | |
| Dimming | Depending on Mounting Accessories | | | | | |
| | | | | | | |
| | OTHER DATA | | | | | |
| | | | | | | |
| Environmental location | DAMP | | | | | |
| Weight | 0.75 lb 340 gr | | | | | |
| Packaged weight | 0.96 lb 435 gr | | | | | |
| Packaging dimensions | 10.35x4.09x2.17 in 263x104x55 mm | | | | | |
| Materials | Aluminium / Acrylonitrile Butadiene Styrene | | | | | |

PRODUCT

AWARDS



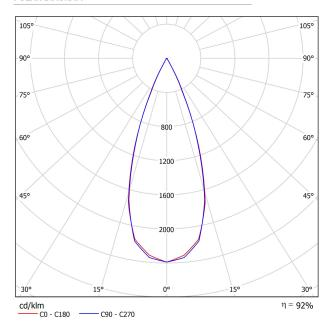


Black Foster is the product that transfers the claimed effect "The Invisible Black" to a recessed-isolated lineal luminary; also available in trimless version. If we take a closer view to the recessed model, its bezel is so thin than when lighted up, it is unperceived; offering an aesthetic of "visual trimless". Black Foster stands out for its refinement, its visual comfort and for almost completely hide the source of light from the human eye range.

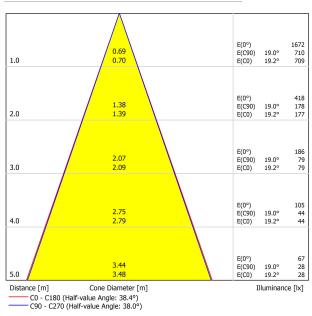




POLAR DIAGRAM



CONICAL DIAGRAM



UGR

| 0.11 | | 70 | 70 | 50 | 50 | 30 | 70 | 70 | 50 | 50 | 30 |
|--------------------------------------|------------|---|---------------|---------------|---------------|--|---------------|---------------|---------------|---------------|--------------|
| Ceiling | | 50 | 30 | 50 | 30 | 30 | 50 | 30 | 50 | 30 | 30 |
| Walls | | 20 | 20 | 20 | 20 | 20 | 20 | 20 | 20 | 20 | 20 |
| Floor | N | | | | | | 20 | | | | 20 |
| Room Size X Y | | Viewing direction at right angles to lamp axis | | | | Viewing direction parallel to lamp axis | | | | | |
| 2H 2H 3H 4H 6H 8H 12H | | -14.8 -8.5 | -14.2 -8.0 | -14.6 -8.3 | -14.0 -7.7 | -13.8 -7.5 | -15.7 -8.4 | -15.1 -7.8 | -15.5 -8.1 | -14.9 -7.6 | -14. -7.4 |
| | | -5.0 | -4.5 | -4.7 | -4.2 | -4.0 | -4.5 | -3.9 | -4.2 | -3.7 | -3.4 |
| | 6H | -1.4 | -0.9 | -1.1 | -0.6 | -0.3 | -1.0 | -0.5 | -0.7 | -0.2 | 0.1 |
| | | 0.5 | 1.0 | 0.8 | 1.2 | 1.5 | 0.8 | 1.3 | 1.1 | 1.6 | 1.9 |
| | 12H | 2.5 | 2.9 | 2.8 | 3.2 | 3.5 | 2.8 | 3.3 | 3.2 | 3.6 | 3.9 |
| 3 4 6 8 12 | 2H | -12.3 | -11.7 | -12.0 | -11.5 | -11.2 | -12.6 | -12.1 | -12.3 | -11.8 | -11 |
| | 3H | -6.3 | -5.8 | -6.0 | -5.5 | -5.2 | -6.1 | -5.7 | -5.8 | -5.4 | -5. |
| | 4H | -2.9 | -2.5 | -2.5 | -2.2 | -1.8 | -2.4 | -2.0 | -2.1 | -1.7 | -1. |
| | 6H | 0.7 | 1.0 | 1.1 | 1.4 | 1.8 | 1.0 | 1.3 | 1.4 | 1.7 | 2. |
| | 8H | 2.6 | 2.8 | 3.0 | 3.2 | 3.6 | 2.8 | 3.1 | 3.2 | 3.5 | 3.9 |
| | 12H | 4.6 | 4.8 | 5.0 | 5.2 | 5.7 | 4.9 | 5.2 | 5.3 | 5.6 | 6.0 |
| 6 8 12 | 4H | -1.3 | -1.1 | -0.9 | -0.7 | -0.3 | -1.1 | -0.8 | -0.6 | -0.4 | 0.0 |
| | 6H | 2.3 | 2.5 | 2.8 | 2.9 | 3.4 | 2.5 | 2.7 | 3.0 | 3.1 | 3. |
| | 8H | 4.3 | 4.5 | 4.7 | 4.9 | 5.4 | 4.5 | 4.7 | 4.9 | 5.1 | 5. |
| | 12H | 6.4 | 6.6 | 6.9 | 7.0 | 7.5 | 6.7 | 6.8 | 7.2 | 7.3 | 7. |
| 12H | 4H | -0.8 | -0.6 | -0.4 | -0.2 | 0.2 | -0.6 | -0.3 | -0.2 | 0.1 | 0. |
| | 6H | 2.9 | 3.1 | 3.4 | 3.5 | 4.0 | 3.1 | 3.2 | 3.5 | 3.7 | 4. |
| | 8H | 5.0 | 5.1 | 5.5 | 5.6 | 6.1 | 5.1 | 5.3 | 5.6 | 5.7 | 6.: |
| ariation of th | he observe | r position | for the lun | ninaire dist | ances S | | | | | | |
| S = 1.0H +0.9 / -0.3 | | | | +1.3 / -0.4 | | | | | | | |
| S = 1.5H | | +1.9 / -0.6 | | | | +2.7 / -0.7 | | | | | |
| S = 2.0H | | +3.1 / -0.8 | | | | +4.2 / -1.0 | | | | | |
| Standard table | | | | | | | | | | | |
| Correction | | | | | | | | | | | |

