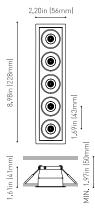




DIMENSIONS



Name	BLACK FOSTER REC 5 UL SPOT 4000K N					
Reference	U3194112N					
Color	Matt black					
Category	CEILING RECESSED					
	LIGHT SOURCE					
Type	LED					
Type Gross luminous flux	Depending on Mounting Accessories Lm					
	4000 K					
Color temperature						
Chromatic stability	MacAdam Step 3					
Color Rendering Index	CRI>90					
Power	Depending on Mounting Accessories W					
Current LED lifespan	Depending on Mounting Accessories mA					
	LIGHTING FIXTURE PHOTOMETRIC DATA					
Lighting efficiency	90%					
Delivered luminous flux	0 Lm					
Light beam angle	19°					
	LIGHTING FIXTURE ELECTRICAL DATA					
Driver	Requires remote driver					
Power values of the system	W					
Dimming	Depending on Mounting Accessories					
	OTHER DATA					
Environmental location	DAMP					
Weight	0.75 lb 340 gr					
Packaged weight	0.96 lb 435 gr					
D I : I: :	0.70 tb 400 gi					
Packaging dimensions	10.35x4.09x2.17 In 263x104x55 mm					
Materials						

PRODUCT

AWARDS



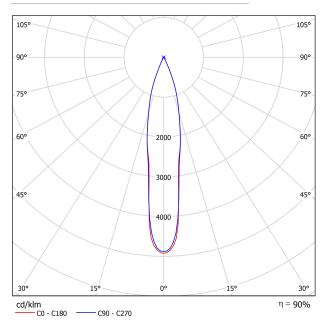


Black Foster is the product that transfers the claimed effect "The Invisible Black" to a recessed-isolated lineal luminary; also available in trimless version. If we take a closer view to the recessed model, its bezel is so thin than when lighted up, it is unperceived; offering an aesthetic of "visual trimless". Black Foster stands out for its refinement, its visual comfort and for almost completely hide the source of light from the human eye range.

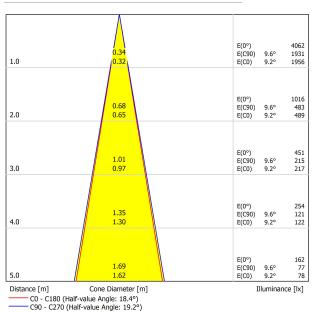




POLAR DIAGRAM



CONICAL DIAGRAM



UGR

Glare Evaluation According to UGR											
ρ Ceiling		70	70	50	50	30	70	70	50	50	30
ρ Walls		50	30	50	30	30	50	30	50	30	30
ρ Floor		20	20	20	20	20	20	20	20	20	20
Room S X	Size Y	Viewing direction at right angles to lamp axis				Viewing direction parallel to lamp axis					
2H	2H 3H 4H 6H 8H 12H	1.4 4.9 6.8 9.1 10.2 11.6	2.0 5.5 7.4 9.6 10.7 12.1	1.6 5.1 7.1 9.4 10.5 11.9	2.2 5.7 7.7 9.9 11.0 12.4	2.4 5.9 7.9 10.2 11.3 12.7	2.2 6.1 8.0 10.2 11.5 12.9	2.9 6.7 8.5 10.8 12.0 13.4	2.5 6.4 8.3 10.6 11.8 13.2	3.1 7.0 8.8 11.0 12.3 13.7	3.3 7.2 9.0 11.3 12.6 14.0
4H	2H 3H 4H 6H 8H 12H	2.7 6.5 8.5 10.8 12.1 13.5	3.3 6.9 9.0 11.2 12.4 13.8	3.0 6.8 8.9 11.2 12.5 14.0	3.6 7.2 9.3 11.6 12.7 14.2	3.8 7.6 9.6 11.9 13.1 14.6	3.3 7.3 9.4 11.8 13.1 14.7	3.9 7.8 9.8 12.1 13.4 14.9	3.6 7.7 9.7 12.2 13.5 15.1	4.1 8.1 10.1 12.5 13.8 15.3	4.4 8.4 10.4 12.9 14.2 15.8
8H	4H 6H 8H 12H	9.5 12.0 13.4 15.0	9.8 12.2 13.6 15.2	9.9 12.4 13.9 15.5	10.2 12.6 14.0 15.7	10.6 13.1 14.5 16.1	10.1 12.7 14.3 16.0	10.4 13.0 14.5 16.2	10.5 13.2 14.7 16.5	10.8 13.4 14.9 16.7	11.2 13.8 15.4 17.1
12H	4H 6H 8H	9.8 12.3 13.9	10.1 12.5 14.0	10.2 12.8 14.4	10.5 13.0 14.5	10.9 13.4 15.0	10.3 13.0 14.7	10.6 13.2 14.8	10.7 13.5 15.2	11.0 13.7 15.3	11.4 14.1 15.8
Variation of t	he observe	r position	for the lun	ninaire dist	ances S						
S = 1.0H S = 1.5H S = 2.0H			+0.2 / -0.1 +0.3 / -0.3 +0.5 / -0.5			+0.2 / -0.1 +0.3 / -0.3 +0.5 / -0.5					
Standard Correc Summa	tion										
Corrected Gla	re Indices	referring t	o 825lm T	otal Lumin	ous Flux						

