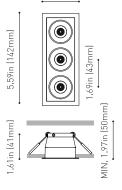
BLACK FOSTER





DIMENSIONS

2.20in (56mm)



Reference
Color
Category
Туре
Gross luminous flux
Color temperature
Chromatic stability
Color Rendering Index

Name

Power Current

LED lifespan

Lighting efficiency
Delivered luminous flux
Light beam angle

Driver Power values of the system Dimming

Environmental location
Weight
Packaged weight
Packaging dimensions
Materials

PRODU	СТ				
BLACK	FOSTER R	EC 3 UL S	POT 2700	K NMG	
U31931	IONMG				
Matt bla	ck-Metalli	zed gold			
CEILING	RECESSE	D			

LIGHT SOURCE

LED
Depending on Mounting Accessories Lm
2700 K
MacAdam Step 3
CRI>90
Depending on Mounting Accessories W
Depending on Mounting Accessories mA
L90B10>102.000h

LIGHTING FIXTURE | PHOTOMETRIC DATA

90%	
0 Lm	
19°	

LIGHTING FIXTURE | ELECTRICAL DATA

Requires remote driver								
W								
Depending on Mounting Accessories								

OTHER DATA

DAMP 0.45 lb | 205 gr

0.61 lb | 275 gr

6.97x4.09x2.17 in | 177x104x55 mm

Aluminium / Acrylonitrile Butadiene Styrene



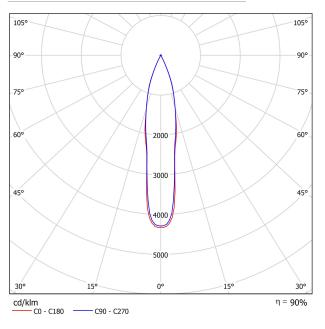


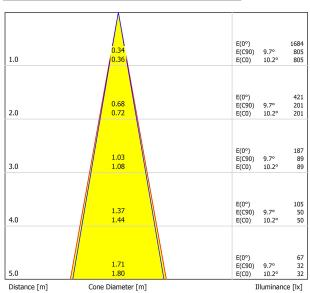
Black Foster is the product that transfers the claimed effect " The Invisible Black" to a recessed-isolated lineal luminary; also available in trimless version. If we take a closer view to the recessed model, its bezel is so thin than when lighted up, it is unperceived; offering an aesthetic of "visual trimless". Black Foster stands out for its refinement, its visual comfort and for almost completely hide the source of light from the human eye range.





POLAR DIAGRAM





C0 - C180 (Half-value Angle: 20.4°) C90 - C270 (Half-value Angle: 19.4°)

CONICAL DIAGRAM

UGR

ρ Ceiling		70	70	50	50	30	70	70	50	50	30
Walls		50	30	50	30	30	50	30	50	30	30
Floor		20	20	20	20	20	20	20	20	20	20
Room Size		Viewing direction at right angles					Viewing direction parallel				
X Y		to lamp axis					to lamp axis				
2H	2H	3.7	4.4	4.0	4.6	4.8	3.8	4.5	4.1	4.7	4.9
	3H	7.3	7.9	7.6	8.1	8.4	7.4	8.0	7.6	8.2	8.4
	4H	9.1	9.7	9.5	10.0	10.3	9.3	9.9	9.6	10.1	10.4
	6H	11.3	11.8	11.6	12.1	12.4	11.3	11.8	11.6	12.1	12.4
	8H	12.5	13.0	12.8	13.3	13.6	12.6	13.1	12.9	13.4	13.7
4H	12H	13.8	14.3	14.2	14.6	15.0	13.9	14.4	14.3	14.8	15.:
	2H	4.8	5.4	5.1	5.6	5.9	4.8	5.4	5.1	5.7	5.9
	3H	8.6	9.1	8.9	9.4	9.7	8.6	9.1	9.0	9.4	9.7
	4H	10.6	11.1	11.0	11.4	11.7	10.8	11.2	11.1	11.5	11.9
	6H	12.9	13.3	13.3	13.6	14.0	12.9	13.3	13.3	13.7	14.0
	8H	14.2	14.6	14.7	14.9	15.3	14.3	14.7	14.7	15.0	15.4
8H	12H	15.7	16.0	16.1	16.4	16.8	15.8	16.1	16.2	16.5	16.9
	4H	11.5	11.8	11.9	12.2	12.6	11.6	11.9	12.0	12.3	12.7
	6H	14.0	14.3	14.5	14.7	15.1	14.0	14.3	14.5	14.7	15.7
	8H	15.5	15.7	16.0	16.2	16.6	15.6	15.8	16.0	16.2	16.7
	12H	17.2	17.3	17.6	17.8	18.3	17.3	17.4	17.7	17.9	18.4
12H	4H	11.7	12.0	12.1	12.4	12.8	11.8	12.1	12.2	12.5	12.9
	6H	14.4	14.6	14.8	15.0	15.5	14.4	14.6	14.8	15.0	15.9
	8H	16.0	16.1	16.4	16.6	17.1	16.0	16.2	16.5	16.7	17.3
ariation of th	ne observe	r position	for the lun	ninaire dist	ances S						
S = 1.0H		+0	+0.2 / -0.2			+0.2 / -0.2					
S = 1.5H			+0.3 / -0.3			+0.3 / -0.3					
S = 2.0H			+0.5 / -0.6			+0.5 / -0.6					
Standard table Correction Summand											

5Year