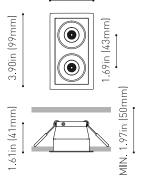
BLACK FOSTER





DIMENSIONS

2.20in (56mm)



Name	
Reference	
Color	
Category	

Туре
Gross luminous flux
Color temperature
Chromatic stability
Color Rendering Index
Power
Current
LED lifespan

Lighting efficiency
Delivered luminous flux
Light beam angle

Driver Power values of the system Dimming

Environmental location
Weight
Packaged weight
Packaging dimensions
Materials

PRODUCT	
BLACK FOSTER REC 2 UL FLOOD 4000K	N
U3192012N	
Matt black	
CEILING RECESSED	

LIGHT SOURCE

LED
Depending on Mounting Accessories Lm
4000 K
MacAdam Step 3
CRI>90
Depending on Mounting Accessories W
Depending on Mounting Accessories mA
L90B10>102.000h

LIGHTING FIXTURE | PHOTOMETRIC DATA

92%	
0 Lm	
38°	

LIGHTING FIXTURE | ELECTRICAL DATA

Requires remote driver
W
Depending on Mounting Accessories

OTHER DATA

DAMP

0.31 lb | 140 gr

Aluminium / Acrylonitrile Butadiene Styrene



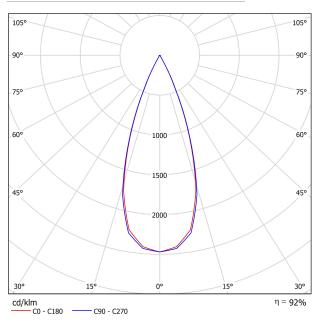


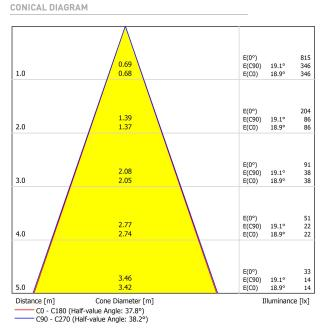
Black Foster is the product that transfers the claimed effect " The Invisible Black" to a recessed-isolated lineal luminary; also available in trimless version. If we take a closer view to the recessed model, its bezel is so thin than when lighted up, it is unperceived; offering an aesthetic of "visual trimless". Black Foster stands out for its refinement, its visual comfort and for almost completely hide the source of light from the human eye range.





POLAR DIAGRAM





UGR

Giare Ev	/aluat	ion Ac	cordii	ng to l	JGR						
ρ Ceiling		70	70	50	50	30	70	70	50	50	30
ρ Walls		50	30	50	30	30	50	30	50	30	30
ρ Floor		20	20	20	20	20	20	20	20	20	20
Room Size X Y		Viewing direction at right angles to lamp axis					Viewing direction parallel to lamp axis				
2H	2H 3H 4H 6H 8H	-11.3 -6.3 -3.4 0.1 1.9	-10.7 -5.7 -2.9 0.6 2.4	-11.1 -6.0 -3.1 0.4 2.3	-10.5 -5.5 -2.6 0.9 2.7	-10.3 -5.3 -2.4 1.2 3.0	-11.0 -6.0 -3.0 0.3 2.1	-10.3 -5.5 -2.4 0.8 2.6	-10.7 -5.8 -2.7 0.6 2.4	-10.1 -5.2 -2.2 1.1 2.9	-9.9 -5.0 -1.9 1.4 3.2
4H	12H 2H 3H 4H	3.9 -9.7 -4.5 -1.5	4.4 -9.2 -4.1 -1.1	4.3 -9.4 -4.2 -1.1	4.7 -8.9 -3.8 -0.8	5.0 -8.7 -3.4 -0.4	4.1 -9.5 -4.3 -1.2	4.5 -8.9 -3.9 -0.8	4.4 -9.2 -4.0 -0.8	4.8 -8.7 -3.6 -0.4	5.1 -8.4 -3.3 -0.1
8H	6H 8H 12H 4H	2.0 3.9 6.0 -0.2	2.3 4.2 6.2 0.1	2.4 4.3 6.4 0.3	2.7 4.6 6.6 0.5	3.1 5.0 7.0 0.9	2.2 4.0 6.1 0.1	2.5 4.3 6.3 0.4	2.6 4.4 6.5 0.5	2.9 4.7 6.7 0.7	3.3 5.1 7.1 1.1
бП	6H 8H 12H	-0.2 3.5 5.5 7.7	0.1 3.7 5.7 7.8	0.3 3.9 6.0 8.2	0.5 4.1 6.1 8.3	0.9 4.6 6.6 8.8	0.1 3.6 5.6 7.8	0.4 3.8 5.7 7.9	0.5 4.1 6.0 8.3	0.7 4.2 6.2 8.4	4.7 6.7 8.9
12H	4H 6H 8H	0.3 4.0 6.1	0.6 4.2 6.3	0.8 4.5 6.6	1.0 4.6 6.7	1.4 5.1 7.2	0.5 4.1 6.2	0.8 4.3 6.3	0.9 4.6 6.7	1.2 4.7 6.8	1.6 5.2 7.3
Variation of th	ne observe	r position	for the lun	ninaire dist	ances S						
S = 1.0 S = 1.5 S = 2.0	5H		+1).5 / -(l.1 / -(l.9 / -(+1).6 / -(l.3 / -(2.3 / -(0.5	
Standard Correct Summa	ion										

